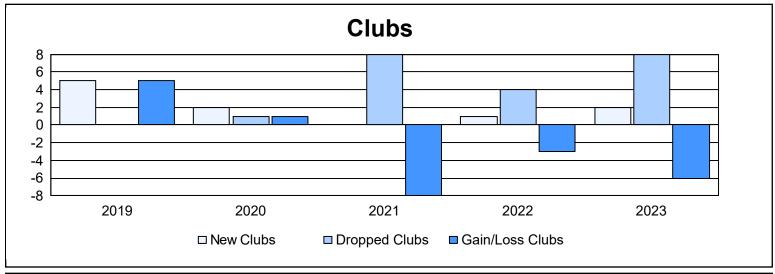
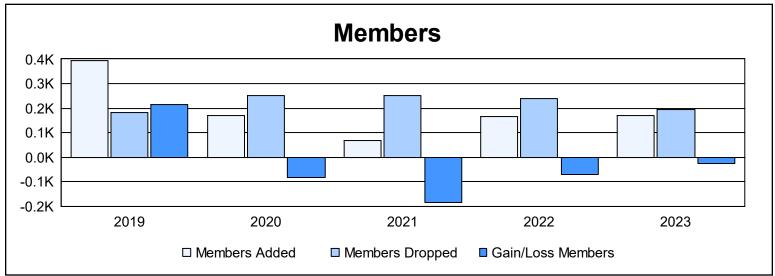
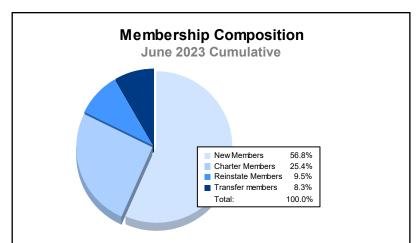
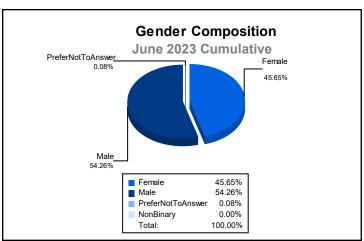
District 115CS As of June 2023 Cumulative

Year	New Clubs	Dropped Clubs	Gain/ Loss Clubs	New Members	Charter Members	Reinstate Members	Transfer Members	Total Member Added	Total Members Dropped	Gain/ Loss Members
2018-2019	5	0	5	266	112	1	15	394	180	214
2019-2020	2	1	1	53	85	25	5	168	252	-84
2020-2021	0	8	-8	40	23	2	3	68	252	-184
2021-2022	1	4	-3	86	68	1	11	166	238	-72
2022-2023	2	8	-6	96	43	16	14	169	196	-27
Average	2	4	-2	108	66	9	10	193	224	-31









MBR0065 Page 2 of 2 5/10/2024 0:27:18PM